Transparent Persistence with Java Data Objects

Julius Hřivnáč LAL, Orsay, France

Flexible and performant Persistency Service is a necessary component of any HEP Software Framework. The building of a modular, non-intrusive and performant persistency component have been shown to be very difficult task. In the past, it was very often necessary to sacrifice modularity to achieve acceptable performance. This resulted in the strong dependency of the overall Frameworks on their Persistency subsystems.

Recent development in software technology has made possible to build a Persistency Service which can be transparently used from other Frameworks. Such Service doesn't force a strong architectural constraints on the overall Framework Architecture, while satisfying high performance requirements. Java Data Object standard (JDO) has been already implemented for almost all major databases. It provides truly transparent persistency for any Java object (both internal and external). Objects in other languages can be handled via transparent proxies. Being only a thin layer on top of a used database, JDO doesn't introduce any significant performance degradation. Also Aspect-Oriented Programming (AOP) makes possible to treat persistency as an orthogonal Aspect of the Application Framework, without polluting it with persistence-specific concepts.

All these techniques have been developed primarily (or only) for the Java environment. It is, however, possible to interface them transparently to Frameworks built in other languages, like for example C++.

Fully functional prototypes of flexible and non-intrusive persistency modules have been build for several other packages, as for example FreeHEP AIDA and LCG Pool AttributeSet (package Indicium).

1. JDO

1.1. Requirements on Transparent Persistence

The Java Data Object (JDO) [1],[2],[3],[4] standard has been created to satisfy several requirements on the object persistence in Java:

- Object Model independence on persistency:
 - Java types are automatically mapped to native storage types.
 - 3rd party objects can be persistified (even when their source is not available).
 - The source of the persistent class is the same as the source of the transient class.
 No additional code is needed to make a class persistent.
 - All classes can be made persistent (if it has a sense).

• Illusion of in-memory access to data:

- Dirty instances (i.e. objects which have been changed after they have been read) are implicitly updated in the database.
- Catching, synchronization, retrieval and lazy loading are done automatically.
- All objects, referenced from a persistent object, are automatically persistent (*Persistence by reachability*).
- Portability across technologies:

- A wide range of storage technologies (relational databases, object-oriented databases, files,...) can be transparently used.
- All JDO implementations are exchangeable
- Portability across platforms is automatically available in Java.
- No need for a different language (DDL, SQL,...) to handle persistency (incl. queries).
- Interoperability with Application Servers (EJB [20],...).

1.2. Architecture of Java Data Objects

The Java Data Objects standard (Java Community Process Open Standard JSR-12) [3] has been created to satisfy the requirements listed in the previous paragraph.

The persistence capability is added to a class by the Enhancer (as shown in Figure 1):

- Enhancer makes a transient class Persistence Capable by adding it all data and methods needed to provide the persistence functionality. After enhancement, the class implements Persistence-Capable interface (as shown in Figure 2).
- Enhancer is generally applied to a class-file, but it can be also part of a compiler or a loader.
- Enhancing effects can be modified via Persistence Descriptor (XML file).

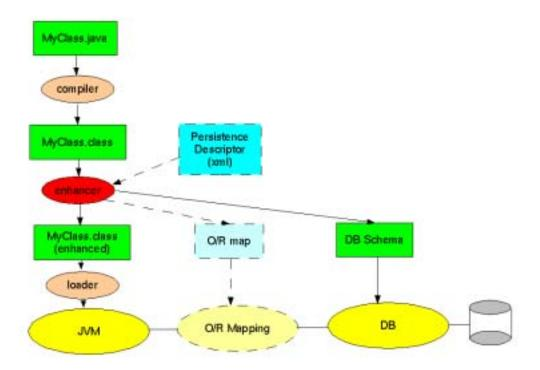


Figure 1: JDO Enhancement.

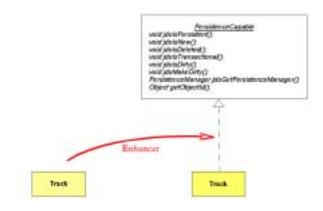


Figure 2: Enhancer makes any class PersistenceCapable.

 All enhancers are compatible. Classes enhanced with one JDO implementation will work automatically with all other implementations.

The main object, a user interacts with, is the PersistenceManager. It mediates all interactions with the database, it manages instances lifecycle and it serves as a factory for Transactions, Queries and Extents (as described in Figure 3).

1.3. Available Implementations

After about a year since the JDO standardization, there are already many implementations available supporting all existing storage technologies.

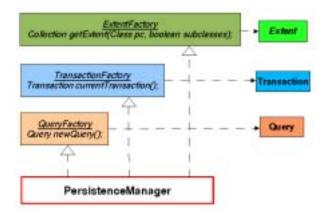


Figure 3: All interactions with JDO are mediated by PersistenceManager.

1.4. JDO Implementations

1.4.1. Commercial JDO Implementations

Following commercial implementations of JDO standard exist:

enJin(Versant), FastObjects(Poet), Frontier-Suit(ObjectFrontier), IntelliBO (Signsoft), JDO-Genie(Hemisphere), JRelay(Object Industries), KODO(SolarMetric), LiDO(LIBeLIS), OpenFusion(Prism), Orient(Orient), PE:J(HYWY), ...

These implementation often have a free community license available.

1.4.2. Open JDO Implementations

There are already several open JDO implementations available:

- **JDORI** [5] (Sun) is the reference and standard implementation. It currently only works with the FOStore files. Support for a relational database via JDBC implementation is under development. It is the most standard, but not the most performant implementation.
- TJDO [6] (SourceForge) is a high quality implementation originally written by the TreeActive company, later put on the GPL license. It supports all important relational databases. It supports an automatic creation of the database schema. It implements full JDO standard.
- **XORM** [7] (SourceForge) does not yet support full JDO standard. It does not automatically generate a database schema, on the other hand, it allows a reuse of existing schemas.
- **JORM** [8] (JOnAS/ObjectWeb) has a fully functional object-relational mapping, the full JDO implementation is under development.
- OJB [9] (Apache) has a mature objectrelational engine. Full JDO interface is not yet provided.

1.5. Supported Databases

All widely used databases are already supported either by their provider or by a third party:

- RDBS and ODBS: Oracle, MS SQL Server, DB2, PointBase, Cloudscape, MS Access, JDBC/ODBC Bridge, Sybase, Interbase, InstantDB, Informix, SAPDB, Postgress, MySQL, Hypersonic SQL, Versant,...
- Files: XML, FOSTORE, flat, C-ISAM,...

The performance of JDO implementations is determined by the native performance of a database. JDO itself introduces a very small overhead.

2. HEP Applications using JDO

2.1. Trivial Application

A simple application using JDO to write and read data is shown in Listing I.

2.2. Indicium

Indicium [10] has been created to satisfy the LCG [22] Pool [23] requirements on the Metadata management: "To define, accumulate, search, filter and manage Attributes (Metadata) external/additional to existing (Event) data." Those metadata are a generalization of the traditional Paw ntuple concept. They are used in the first phase of the analysis process to make a pre-selection of Event for further processing. They should be efficient. They are apparently closely related to Collections (of Events).

The Indicium package provides an implementation of the AttributeSet (Event Metadata, Tags) for the LCG/Pool project in Java and C++ (with the same API). The core of Indicium is implemented in Java.

All expressed requirements can only be well satisfied by the system which allows in principle any object to act as an AttributeSet. Such system can be easily built when we realize that mentioned requirements are satisfied by JDO:

- AttributeSet is simply any Object with a reference to another (Event) Object.
- Explicit Collection is just any standard Java Collection.
- Implicit Collection (i.e. all objects of some type T within a Database) is directly the JDO Extent.

Indicium works with any JDO/DB implementation. As all the requirements are directly satisfied by the JDO itself, the Indicium only implements a simple wrapper and a code for database management (database creation, opening, ...). That is in fact the only database-specific code.

It is easy to switch between various JDO/DB implementations via a simple properties file. The default Indicium implementation contains configuration for JDORI with FOStore file format and TJDO with Cloudscape or MySQL databases, others are simple to add.

The data stored by Indicium are accessible also via native database protocols (like JDBC or SQL) and tools using them.

As it has been already mentioned, Indicium provides just a simple convenience layer on top of JDO trying to capture standard AttributeSet usage patterns. There are four ways how AttributeSet can be defined:

- Assembled AttributeSet is fully constructed at run-time in a way similar to classical Paw ntuples.
- Generated AttributeSet class is generated from a simple XML specification.

```
// Initialization
Persistence Manager Factory\ pmf = JDOHelper.get Persistence Manager Factory\ (properties);
PersistenceManager\ pm = pmf.getPersistenceManager();
Transaction \ tx = pm.currentTransaction();
// Writing
tx.begin();
Event\ event = \dots;
pm.makePersistent(event);
tx.commit();
// Searching using Java – like query language translated internally to DB native query language
// (SQL available too for RDBS)
tx.begin();
Extent\ extent = pm.getExtent(Track.class, true);
String filter = "pt > 20.0";
Query\ query = pm.newQuery(extent, filter);
Collection \ results = query.execute();
tx.commit();
```

Listing I Trivial example of using JDO.

- Implementing AttributeSet can be written by hand to implement the standard AttributeSet Interface.
- FreeStyle AttributeSet can be just about any class. It can be managed by the Indicium infrastructure, only some convenience functionality may be lost.

To satisfy also the requirements of C++ users, the C++ interface of Indicium has been created in the form of JACE [14] proxies. This way, C++ users can directly use Indicium Java classes from a C++ program. CIndicium Architecture is shown in Figure 4, an example of its use is shown in Listing II.

2.3. AIDA Persistence

JDO has been used to provide a basic persistency service for the FreeHEP [12] reference implementation of AIDA [11]. Three kinds of extension to the existing implementation have been required:

- Implementation of the IStore interface as Aida-JDOStore.
- Creation of the XML description for each AIDA class (for example see Listing III).

Several small changes to exiting classes, like creation of wrappers around arrays of primitive types, etc.

It has become clear, that the AIDA persistence API is not sufficient and it has to be made richer to allow more control over persistent objects, better searching capabilities, etc.

2.4. Minerva

Minerva [13] is a lightweight Java Framework which implements main Architectural principles of the AT-LAS C++ Framework Athena [21]:

- Algorithm Data Separation: Algorithmic code is separated from the data on which it operates. Algorithms can be explicitly called and don't a have persistent state (except for parameters). Data are potentially persistent and processed by Algorithms.
- Persistent Transient Separation: The Persistency mechanism is implemented by specified components and have no impact on the definition of the transient Interfaces. Low-level Persistence technologies can be replaced without changing the other Framework components (except for possible configuration). A specific defi-

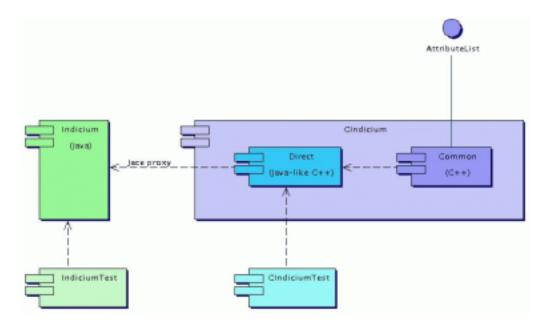


Figure 4: CIndicium - C++ interface to Indicium.

```
// Construct Signature
Signature signature("AssembledClass");
signature.add("j","int","SomeIntegerNumber");
signature.add("y", "double", "SomeDoubleNumber");
signature.add ("s","String","SomeString");\\
// Obtain Accessor to database
Accessor\ accessor = AccessorFactory :: createAccessor("MyDB.properties");
// Create Collection
accessor.createCollection("MyCollection", signature, true);
// Write AttributeSets into database
AssembledAttributeSet* as;
for(int \ i = 0; i < 100; i + +){
 as = new \ AssembledAttributeSet(signature);
 as->set("j",...);
 as - > set("y", ...);
 as - > set("s", ...);
 accessor.write(*as);
 }
// Search database
std :: string \ filter = "y > 0.5";
Query\ query = accessor.newQuery(filter);
Collection\ collection = query.execute();
std :: cout << "First :" << collection.toArray()[0].toString() << std :: endl;
```

Listing II Example of CIndicium use.

```
 < jdo> \\ < package\ name = "hep.aida.ref.histogram" > \\ < class\ name = "Histogram2D" \\ persistence - capable - superclass = "hep.aida.ref.histogram.Histogram" > \\ < /class > \\ < /package > \\ < /jdo >
```

Listing III Example of JDO descriptor for AIDA class.

nition of Transient-Persistent mapping is possible, but is not required.

- Implementation Independence: There are no implementation-specific constructs in the definition of the interfaces. In particular, all Interfaces are defined in an implementation independent way. Also all public objects (i.e. all objects which are exchanged between components and which subsequently appear in the Interface' definitions) are identifiable by implementation independent Identifiers.
- Modularity: All components are explicitly designed with interchangeability in mind. This implies that the main deliverables are simple and precisely defined general interfaces and existing implementation of various modules serves mainly as a Reference implementation.

Minerva scheduling is based on InfoBus 5 Architecture:

- Algorithms are *Data Producers* or *Data Consumers* (or both).
- Algorithm declare their supported I/O types.
- Scheduling is done implicitly. An Algorithm runs when it has all its inputs ready.
- Both Algorithms and Services run as (static or dynamic) Servers.
- The environment is naturally multi-threaded.

Overview of the Minerva Architecture is shown in Figure 5.

It is very easy to configure and run Minerva. For example, one can create a Minerva run with 5 parallel Servers. Two of them are reading Events from two independent databases, one is processing each Event and two last write new processed Events on two new databases depending on the Event characteristics. (See Figure 6 for a schema of such run and Listing IV for its steering script.)

Listing IV Example of steering script for a Minerva run.

Minerva has also simple but powerful modular Graphical User Interface which allows to plug in easily other components as the BeanShell [15] command-line interface, the JAS [17] histogramming, the ObjectBrowser [18], etc. Figure 7 and Figure 8 show examples of running Minerva with various interactive plugins loaded.

3. Prototypes using JDO

3.1. Object Evolution

It is often necessary to change object' shape while keeping its content and identity. This functionality is especially needed in the persistency domain to satisfy *Schema Evolution* (Versioning) or *Object Mapping* (DB Projection), i.e. retrieving an Object of type A dressed as an Object of another type B. This functionality is not addressed by JDO. In practice, it is handled either on the lower lever (in a database) or on the higher level (in the overall framework, for example EJB).

It is, however, possible to implement an Object Evolution for JDO with the help of Dynamic Proxies and Aspects.

Let's suppose that a user wants to read an Object of a type A (of an Interface IA) dressed as an Object of another Interface IB. To enable that, four components should co-operate (as shown in Fig 9):

• JDO Enhancer enhances class A so it is PersistenceCapable and it is managed by JDO PersistenceManager.

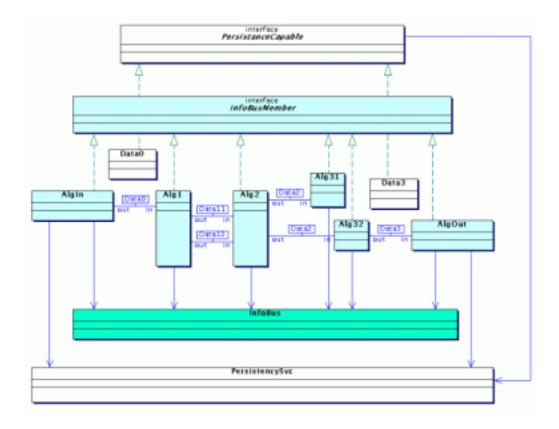


Figure 5: Minerva is based on the InfoBus scheduling and the JDO persistency.

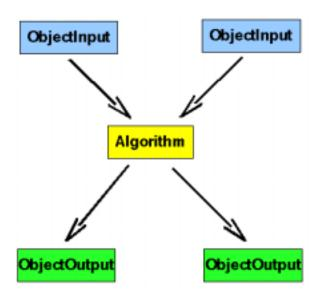


Figure 6: Example of a Minerva run.

- AspectJ [19] adds read-callback with the mapping $A \to IB$. This is called automatically when JDO reads an object A.
- A simple database of mappers provides a suitable mapping between A and IB.

• DynamicProxy delivers the content of the Object A with the interfaces IB: $IB\ b = (IB)DynamicProxy.newInstance(A, IB)$;.

All those manipulations are of course hidden from the End User.

3.2. Foreign References

HEP data are often stored in sets of independent databases, each one managed independently. This architectures do not directly support references between objects from different databases (while references inside one database are managed directly by the JDO support for Persistence by Reachability). As in the case of the Object Evolution, foreign references are usually resolved either on the lower level (i.e. all databases are managed by one storage manager and JDO operates on top) or on the higher level (for example by the EJB framework).

Another possibility is to use a similar Architecture as in the case of Object Evolution with Dynamic Proxy delivering foreign Objects.

Let's suppose, that a User reads an object A, which contains a reference to another object B, which is actually stored in a different database (and thus managed by a different PersistenceManager). The database

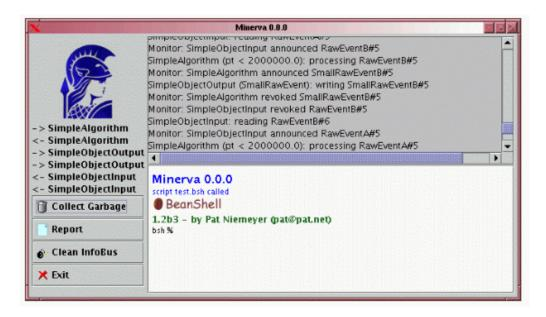


Figure 7: Running set of Producers and Consumers created from a script inside Minerva.

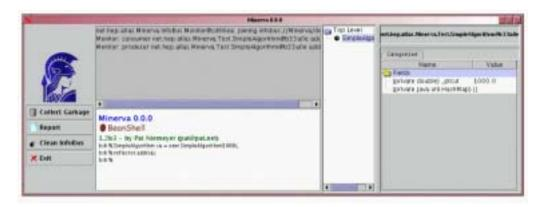


Figure 8: Using ObjectBrowser to inspect Algorithm inside Minerva.

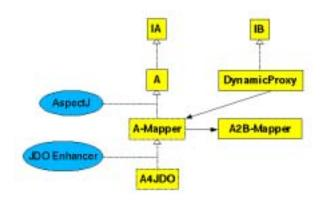


Figure 9: Support for Object Evolution.

with the object A doesn't in fact in this case contain an object B, but a DynamicProxy object. The object B can be transparently retrieved using three

co-operating components (as shown on Fig 10):

- When reference from an object A to an object B is requested, JDO delivers DynamicProxy instead.
- The DynamicProxy asks PersistenceManager-Factory for a PersistenceManager which handles the object B. It then uses that PersistenceManager to get the object B and casts itself into it.
- PersistenceManagerFactory gives this information by interrogating DBcatalog (possibly a Grid Service).

All those manipulations are of course hidden from the End User.

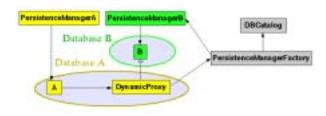


Figure 10: Support for Foreign References.

4. Summary

It has been shown that JDO standard provides suitable foundation of the persistence service for HEP ap-

plications.

Two major characteristics of persistence solutions based on JDO are:

- Not intrusiveness.
- Wide range of available JDO implementations, both commercial and free, giving access to all major databases.

JDO profits from the native databases functionality and performance (SQL queries,...), but presents it to users in a native Java API.

References

- [1] More details talk about JDO: http://hrivnac.home.cern.ch/hrivnac/Activities/2002/June/JDO
- [2] More details talk about JDO: http://hrivnac.home.cern.ch/hrivnac/Activities/2002/November/Indicium
- [3] Java Data Objects Standard: http://java.sun.com/products/jdo
- [4] Java Data Objects Portal: http://www.jdocentral.com
- [5] JDO Reference Implementation (JDORI): http://access1.sun.com/jdo
- [6] TJDO:

http://tjdo.sourceforge.net

[7] XORM:

http://xorm.sourceforge.net

[8] JORM:

http://jorm.objectweb.org

[9] OJB:

http://db.apache.org/ojb/

[10] Indicium:

http://hrivnac.home.cern.ch/hrivnac/Activities/Packages/Indicium

- [11] AIDA:
 - http://aida.freehep.org
- [12] FreeHEP Library:

http://java.freehep.org

[13] Minerva:

http://hrivnac.home.cern.ch/hrivnac/Activities/Packages/Minerva

nttp://r [14] JACE:

http://reyelts.dyndns.org:8080/jace/release/docs/index.html

- [15] Lightweight Scripting for Java (BeanShell): http://www.beanshell.org
- [16] InfoBus:

http://java.sun.com/products/javabeans/infobus/

- [17] Java Analysis Studio (JAS): http://jas.freehep.org
- [18] Object Browser:

http://hrivnac.home.cern.ch/hrivnac/Activities/Packages/ObjectBrowser/

[19] AspectJ:

http://www.eclipse.org/aspectj/

- [20] Enterprise Java Beans (EJB): http://java.sun.com/products/ejb
- [21] ATLAS C++ Framework (Athena): http://atlas.web.cern.ch/ATLAS/GROUPS/SOFTWARE/OO/architecture/General/index.html
- [22] LCG Computing Grid Project (LCG): http://wenaus.home.cern.ch/wenaus/peb-app
- [23] LCG Persistency Framework (Pool): http://lcgapp.cern.ch/project/persist