Evaluating current processors performance and machines stability

R. Esposito, P. Mastroserio, G. Tortone *INFN, Napoli, I-80126, Italy* F. M. Taurino

INFM, Napoli, I-80126, Italy

Accurately estimate performance of currently available processors is becoming a key activity, particularly in HENP environment, where high computing power is crucial. This document describes the methods and programs, opensource or freeware, used to benchmark processors, memory and disk subsystems and network connection architectures. These tools are also useful to stress test new machines, before their acquisition or before their introduction in a production environment, where high uptimes are requested.

1. INTRODUCTION

The "benchmarking suite" shown in this paper consists in some free applications used to evaluate and stress test each machine subsystem: CPU, memory hierarchy, disks, network.

2. BENCHMARKING SUITE

2.1. CPU and memory

GLIBENCH

This tool executes Dhrystones (MIPS), Whetstones (MFLOPS), Matrix operations, Number crunching, Floating point and Memory throughput tests [1].

NBENCH

Based on beta release 2 of BYTE Magazine's BYTEmark benchmark program (previously known as BYTE's Native Mode Benchmarks), and runs 10 tests to compare the running machine with an AMD K6 @233MHz. It returns a three indexes: Memory, Integer and Floating-point [2].

BYTEBENCH

Used to test a *nix machine in different ways. It runs arithmetic tests, system tests like process spawning or context switching [3].

LMBENCH

It's a series of micro benchmarks intended to measure basic operating system and hardware system metrics. The benchmarks fall into three general classes: bandwidth, latency, and "other" [4].

UBENCH

Ubench is executing rather senseless mathematical integer and floating-point calculations for 3 mins concurrently using several processes, and the result is Ubench CPU benchmark. It is executing rather senseless memory allocation and memory to memory copying operations for another 3 mins concurrently using several processes, and the result is Ubench MEM benchmark [5].

MEMPERF

It measures the memory bandwidth in a 2 dimensional way. First it varies the block size which provides information of the throughput in different memory system hierarchys (different cache levels). Secondly it varies the access pattern from contiguous blocks to different strided accesses [6].

STREAM

The STREAM benchmark is a simple synthetic benchmark program that measures sustainable memory bandwidth (in MB/s) and the corresponding computation rate for simple vector kernels [7].

LLCBENCH

It groups three benchmarks: BlasBench, to test BLAS routines; CacheBench, to test cache memory; MPBench, to test MPI implementations [8].

APFLOAT

It is a high performance arbitrary precision package that can be used to perform calculations involving millions of digits, such as π [9].

POVRAY

This well known program creates 3dimensional graphics, using standard, Athlon optimized or Pentium optimized binaries [10].

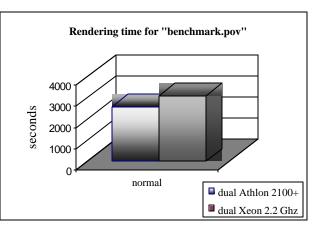


Figure 1: Example of PovRay benchmark results

2.2. Disks

BONNIE++

A modified version of Bonnie, which creates, reads, writes and deletes very big files [11].

IOZONE

This benchmark generates and measures a variety of file operations: read, write, re-read, re-write, read backwards, read strided, fread, fwrite, random read/write, pread/pwrite variants, aio_read, aio_write, mmap [12].

2.3. Network

NETPERF

It provides tests for both unidirectional throughput, and end-to-end latency with TCP, UDP, sockets [13].

NETPIPE

This tool can benchmark network communications with non standard hardware, like high speed interconnections used in cluster environments [14].

PALLAS

It's a complex benchmarks used to evaluate MPI performance. It provides a concise set of benchmarks targeted at measuring the most important MPI functions [15].

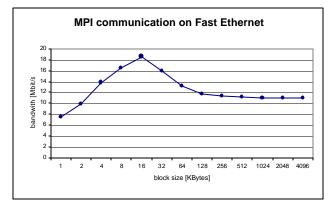


Figure 2: Example of PALLAS benchmark results

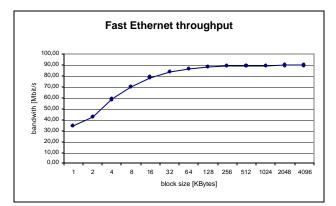


Figure 3: Example of NETPIPE benchmark results

3. CONCLUSIONS

This set of benchmarks allows us to accurately characterize raw performances of available machines.

Though many commercial or free benchmark tools are currently available, we have chosen the ones shown in this document because, in our experience, they seem to give a satisfying performance analysis of every single hardware component. Furthermore this suite of benchmarks has proven to be a valid tool to stress test machines before starting production activities.

4. REFERENCES

- [1] GliBench homepage http://glibench.sf.net
- [2] Nbench homepage http://www.tux.org/~mayer/linux/bmark.html
- [3] ByteBench source http://www.freshports.org/benchmarks/bytebench
- [4] LMBench homepage http://www.bitmover.com/lmbench
- [5] Ubench homepage http://www.phystech.com/download/ubench.html
- [6] MemPerf homepage http://www.cs.inf.ethz.ch/CoPs/ECT
- [7] Stream homepage http://www.cs.virginia.edu/stream
- [8] LLCBench homepage http://icl.cs.utk.edu/projects/llcbench
- [9] ApFloat homepage http://www.apfloat.org/apfloat

- [10] PovRay homepage http://www.povray.org
- [11] Bonnie++ homepage http://www.coker.com.au/bonnie++
- [12] IOZone homepage http://www.iozone.org
- [13] NetPerf homepage http://www.netperf.org/netperf/NetperfPage.html
- [14] NetPipe homepage http://www.netperf.org
- [15] Pallas homepage http://www.pallas.com/e/products/pmb/index.htm